















OUR
SLIMMEST
MORTICE
SLIDING DOOR
LOCKSET.

DESIGNED FOR THE HIGH-END MODERN AESTHETICS.

Suitable for aluminium and timber doors, it's discrete furniture and clean design lines makes the DS2500 Umbra an excellent choice for external doors. As the name suggests, the Umbra's low profile on a sliding door has the potential to enter within a wall cavity, out of sight.

When colour matched, the DS2500 Umbra is designed to fit seamlessly to the door extrusion.

The Umbra utilises a lockbody which is specifically designed for this lockset, built off the back of the DN1290, utilising it's counteracting twin beaks, and anti-crash feature for a strong, long lasting product.





#### **FEATURES**



Slimline furniture profile, extends only 2mm out of the extrusion



Finger pocket lip to provide firm purchase/grip



Latching mechanism on the internal furniture



Incorporated anti-crash feature to prevent keeper damage

## **FUNCTION**

When anti-crash is engaged (against the door jamb) the lockset can be latched by sliding the latch bar within the internal side's finger pocket.

The key throws the twin beaks to engage into the keeper into a deadlocked position, also operating the latch bar in the internal.

### **ADVANTAGES**



C4 Pin key compatible



Perfect for 25 - 55mm extrusion range



Non-handed design for left or right opening sliding doors



Twin counteracting beaks provide resistance to jemmying

### **TESTING**



Cycle Testing: Exceeds 50,000 cycles, over doubling ICP 002 standard



Ultimate Testing completed and passed



## **PRODUCT DETAILS**

MATERIAL	Aluminium				
FINISHES	Powder coat				
CYLINDER	C4 Pin Cylinder				
PRODUCT CODES	DS2500 - Double Lock Set Interior & exterior cylinders  DS2501 - Latch Set No cylinders  DS2502 - External Lock Set Exterior cylinder only  DS2505 - Internal Lock Set Interior cylinder only				
PACKER	2mm Black Polesium™ packer Required for extrusions: 25-29mm				
KEEPER	DN1291 Flush Keeper, or DN1293 Surface Keeper				
EXTRUSION WIDTH	Min: 25mm Max: 55mm				
FIXING SCREWS	M4 x 26 to suit 25-36mm extrusion M4 x 35 to suit 36-45mm extrusion M4 x 43 to suit 45-51mm extrusion M4 x 50 to suit 51-55mm extrusion				
BACKSET	30mm				

## **COLOURS**





WHITE





SILVER

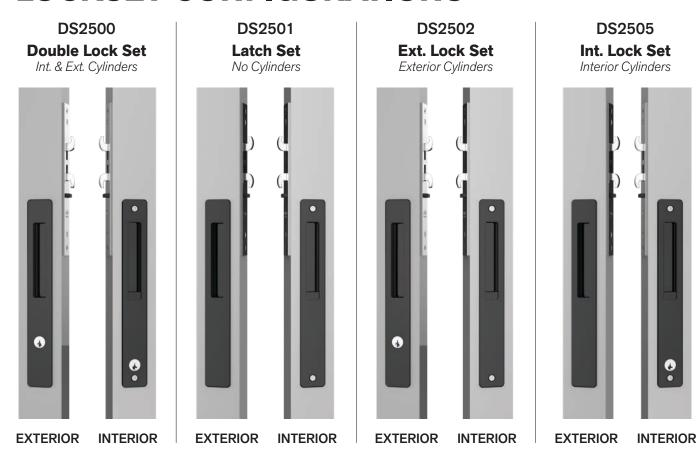
CUSTOM ON REQUEST







## **LOCKSET CONFIGURATIONS**

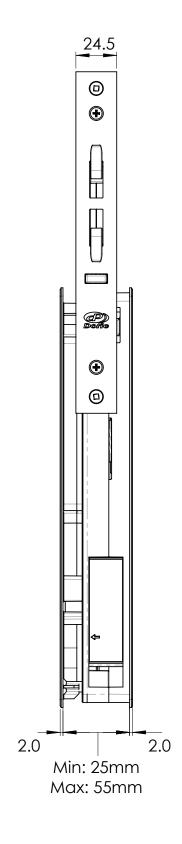


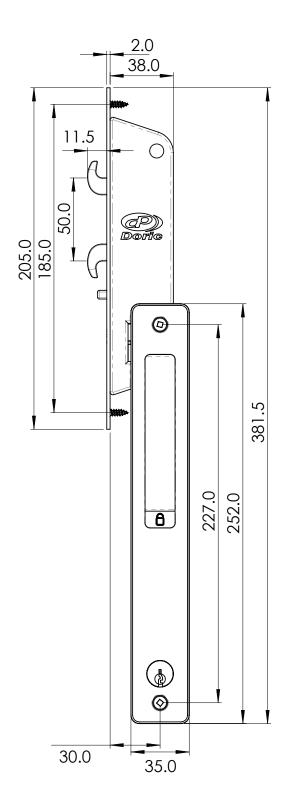
## **HOW TO ORDER**

LOCK SET OPTION	FINISH	CAM KIT	CYLINDER	KEEPER	FIXING SCREWS	FURNITURE PACKER	KEEPER PACKER
DS2500 Double Lock Set Int. & Ext. Cylinders	Powder coat	Cam A: to suit extrusions 25-45mm or Cam B: to suit extrusions 45-55mm	C4 Pin Cylinder		M4 x 26 M4 x 35		
DS2501 Latch Set No Cylinders	Powder coat	-	-	<b>DN1291</b> Flush Keeper	DN1291 Flush Keeper  or  M4 x 43	2mm Black Polesium packer	5mm Black Polesium packer to suit DN1293 Keeper
<b>DS2502</b> Lock Set Exterior Cylinders	Powder coat	Cam A: to suit extrusions 25-45mm or Cam B: to suit extrusions 45-55mm	C4 Pin Cylinder (Ext. only)	DN1293 Surface			
DS2505 Lock Set Interior Cylinders	Powder coat	Cam A: to suit extrusions 25-55mm in this configuration	C4 Pin Cylinder (Int. only)				



## **LINE DRAWINGS**







## INNOVATORS OF HARDWARE FOR WINDOWS AND DOORS

DS2500\_Umbra\_Flush\_Mount\_Sliding\_Door\_Lock-3.3 - 21.06.2024

**SYDNEY** 

38 Redfern St, Wetherill Park Sydney, NSW 2164 Australia Ph: +61 2 9609 2555

www.doric.com.au

AUCKLAND

26/C Triton Drive, Albany, North Shore, Auckland 0632 New Zealand Ph: +64 9 415 5535 www.doric.co.nz **KUALA LUMPUR** 

Unit 6, Level 4, SetiaWalk Mall (Block K), SetiaWalk, Persiaran Wawasan, Pusat Bandar Puchong, 47160 Puchong, Selangor, Malaysia Ph: +603 8602 2100

www.doric.com.my











